

LOCTITE®3D IND406™

HDT100 High Elongation Photoplastic Black

LOCTITE®

Henkel Corporation







LOCTITE 3D IND406™

Our toughest High Temperature Resin

LOCTITE 3D IND406 is a high-strength, high elongation engineering plastic with good impact and high temperature resistance.

Stiffness, toughness and thermal durability make this material ideal for a wide variety of tools in the production floor and for final parts production in Automotive interior and manufacturing. The product is ideal for fixtures, interior and machinery parts.

LOCTITE 3D IND406 can be printed in various DLP printers and parts can be machined, tapped, or polished for final finish.



Benefits:

- High heat deflection temperature
- Tough and durable
- Good surface finish



Ideal for:

- Interior applications in automotive
- Tooling and fixtures
- Machinery components




Markets:








Industry Automotive Consumer Goods



^{*}Values shown are linked to LOCTITE IND406 <u>Black</u> as reference, please refer to the specific mechanical properties for each of the colors shown in this document








PROPERTIES

Mechanical Properties	Measure	Method	Green	Post Processed
Tensile Stress at Break	МРа	ASTM D638	17 ± 3 ^[1]	55 ± 1 ^[16]
Young's Modulus	МРа	ASTM D638	360 ± 50 ^[1]	1610 ± 40 ^[16]
Elongation at Break	%	ASTM D638	40 ± 6 ^[1]	25 ± 4 ^[2]
IZOD Impact Strength (Notched)	J/m	ASTM D256	75 ± 4 ^[3]	35 ± 8 ^[4]
Shore Hardness	D	ASTM D2240	57 ± 1 ^[6]	79 ± 1 ^[7]
Thermal Properties	Measure	Method	Green	Post Processed
HDT at 0.455 MPa	°C	ASTM D648	-	107 ± 1 ^[5,17]
HDT at 1.82 MPa	°C	ASTM D648	-	81 ± 2 [5,17]
Thermal Conductivity	mW/m·K	ASTM D5930-01	-	206 ± 3 ^[14]
Heat Capacity	J/(g·K)	ASTM D5930-01	-	1.46 ± 0.04 ^[14]
Horizontal flame spread speed (1.4 mm thickness)	mm/min	DIN 75200	-	28 (Pass) [15]
Other Properties	Measure	Method	Green	Post Processed
Viscosity at 25°C (77°F)	сР	ASTM D7867	-	1060 [10]
Water Absorption (24 h)	%	ASTM D570	-	1.4 [8]
Water Absorption (72 h)	%	ASTM D570	-	2.6 ^[9]
Solid Density	g/cm³	ASTM D792		1.19 [18]
Liquid Density	g/cm³	ISO 1675	-	1.10 [18]

[&]quot;All specimen are printed unless otherwise noted. All specimen were conditioned in ambient lab conditions at 19-23C / 40-60% RH for at least 24 hours." ASTM Methods: D638 Type IV, 5 mm/min; D256 Notched IZOD (Machine Notched), D648; D2240, Type "D" (0, 3 seconds); D570, 0.125" x 2" Disc, samples were dried at 50 °C for 24h; D7867@ 25°C (77°F).







PROPERTIES

Electrical Properties	Measure	Method	Green	Post Processed		
Dielectric Strength	kV/mm	ASTM D149	-	26.0 ± 0.3 ^[13]		
Volume Resistance	Ω·cm	ASTM D257	-	4.5 ± 0.6 E+14 [12]		
Surface Resistance	Ω	ASTM D257	-	1.1 ± 0.6 E+15 ^[12]		
AC Relative Permittivity (Dielectric Constant) [11]						
at 50 Hz	none	ASTM D150	-	3.6		
at 1 kHz	none	ASTM D150	-	3.4		
at 1 MHz	none	ASTM D150	-	3.1		
AC Loss Characteristics (Dissipation Factor) [11]						
at 50 Hz	none	ASTM D150	-	0.014		
at 1 kHz	none	ASTM D150	-	0.019		
at 1 MHz	none	ASTM D150	-	0.022		
Biocompatibility						
Cytotoxicity		ISO10993-5		Comply ^[19]		
Irritation		ISO10993-23*		Comply ^[20]		


Internal Data Sources:
[1]FOR34521, [2]FOR34437, [3]FOR20571, [4]FOR20572, [5]FOR33203, [6]FOR20367, [7]FOR20368, [8]FOR22529, [9]FOR22668, [10]FOR20806, [11]FOR25882, [12]FOR25880, [13]FOR25881, [14] FOR26105, [15] FOR30899, [16] FOR33166, [17] FOR33204, [18] FOR47937, [19] FOR27757, [20] FOR52821 (in-vitro)



[&]quot;All specimen are printed unless otherwise noted. All specimen were conditioned in ambient lab conditions at 19-23C / 40-60% RH for at least 24 hours." ASTM Methods: D638 Type IV, 5 mm/min; D256 Notched IZOD (Machine Notched), D648; D2240, Type "D" (0, 3 seconds); D570, 0.125" x 2" Disc, samples were dried at 50 °C for 24h; D7867@ 25°C (77°F).

^{*}The biological assessment has been performed based on the in vitro method according to ISO10993-23





WORKFLOW

Validated workflows need to be followed to achieve properties as provided in the TDS. Examples of validated workflow steps are listed below. Users should defer to the most current workflow information for best results which can be found at https://www.loctiteam.com/printer-validation-settings

PRINTER SETTINGS

LOCTITE 3D IND406 is formulated to print optimally on industrial DLP printer. Read the safety data sheet carefully to get details about health and safety instructions. Recommended print parameters:

- Shake resin bottle well before usage
- Temperature: 20°C to 35°C
- Intensity: 3 mW/cm² to 7 mW/cm²

Exposure time for an intensity of 4-7 mW/cm²

Layer Thickness (µm):	100	Ec (mJ/cm ²)	6.45
First layer time (s)	40	Dp (mm):	0.28
Model Layer Cure Time (s):	6		

POST PROCESSING

LOCTITE 3D IND406 requires post processing to achieve specified properties. Prior to post curing, support structures should be removed from the printed part, and the part should then be washed. Use compressed air to remove residual solvent from the surface of the material between intervals.

Post Process Step	Agent	Method	Duration	Interval	Additional Info
Cleaning	IPA	Ultra sonic bath	3 min	1	Allow parts to dry between intervals
Dry	-	Compressed air	10 to 60 s	1 or 2	Air pressure (50 psi)
Wait before post curing	-	Ambient condition	60 min	1	Room temperature

POST CURING

LOCTITE 3D IND406 requires post curing to achieve specified properties. It is recommended that a wide spectrum lamp is used to post cure parts.


Additional Settings

UV Curing Unit	UV Source	Intensity	Cure time/ side	(Shelf, Output Energy)
Loctite UVALOC 1000	Mercury Arc Bulb (broad spectrum)	30 mW/cm ² at 365 nm	10 min	1000 W, lowest shelf

LOCTITE 3D IND406 requires a thermal curing cycle after UV post curing to achieve specified properties. It is recommended to place parts in an unheated oven. Heat up to 140°C to cure the parts for 2h. Switch off oven and allow parts to cool down in oven to prevent stress and warpage.







NOTE

The information provided in this Technical Data Sheet (TDS) including the recommendations for use and application of the product are based on our knowledge and experience of the product as at the date of this TDS. The product can have a variety of different applications as well as differing application and working conditions in your environment that are beyond our control. Henkel is, therefore, not liable for the suitability of our product for the production processes and conditions in respect of which you use them, as well as the intended applications and results. We strongly recommend that you carry out your own prior trials to confirm such suitability of our product.

Any liability in respect of the information in the Technical Data Sheet or any other written or oral recommendation(s) regarding the concerned product is excluded, except if otherwise explicitly agreed and except in relation to death or personal injury caused by our negligence and any liability under any applicable mandatory product liability law.

In case products are delivered by Henkel Belgium NV, Henkel Electronic Materials NV, Henkel Nederland BV, Henkel Technologies France SAS and Henkel France SA please additionally note the following: In case Henkel would be nevertheless held liable, on whatever legal ground, Henkel's liability will in no event exceed the amount of the concerned delivery.

In case products are delivered by Henkel Colombiana, S.A.S. the following disclaimer is applicable:

The information provided in this Technical Data Sheet (TDS) including the recommendations for use and application of the product are based on our knowledge and experience of the product as at the date of this TDS. Henkel is not liable for the suitability of our product for the production processes and conditions in respect of which you use them, as well as the intended applications and results. We strongly recommend that you carry out your own prior trials to confirm such suitability of our product. Any liability in respect of the information in the Technical Data Sheet or any other written or oral recommendation(s) regarding the concerned product is excluded, except if otherwise explicitly agreed and except in relation to death or personal injury caused by our negligence and any liability under any applicable mandatory product liability law.

In case products are delivered by Henkel Corporation, Resin Technology Group, Inc., or Henkel Canada, Inc. the following disclaimer is applicable:

The data contained herein are furnished for information only and are believed to be reliable. We cannot assume responsibility for the results obtained by others over whose methods we have no control. It is the user's responsibility to determine suitability for the user's purpose of any production methods mentioned herein and to adopt such precautions as may be advisable for the protection of property and of persons against any hazards that may be involved in the handling and use thereof. In light of the foregoing, Henkel Corporation specifically disclaims all warranties expressed or implied, including warranties of merchantability or fitness for a particular purpose, arising from sale or use of **Henkel Corporation's products**. **Henkel Corporation specifically disclaims any liability for consequential or incidental damages of any kind, including lost profits**. The discussion herein of various processes or compositions is not to be interpreted as representation that they are free from domination of patents owned by others or as a license under any Henkel Corporation patents that may cover such processes or compositions. We recommend that each prospective user test his proposed application before repetitive use, using this data as a guide. This product may be covered by one or more United States or foreign patents or patent applications.

Trademark Usage

Except as otherwise noted, all trademarks in this document are trademarks of Henkel Corporation in the U.S. and elsewhere. ® denotes a trademark registered in the U.S. Patent and Trademark Office.

